

Beaufort County Solid Waste and Recycling Board Thursday, March 28, 2013 2:00 p.m.



Conference Room, Building 2, Beaufort Industrial Village 102 Industrial Village Road, Beaufort 843.255.2734

In accordance with South Carolina Code of Laws, 1976, Section 30-4-80(d), as amended, all local media was duly notified of the time, date, place and agenda of this meeting.

- 1. CALL TO ORDER 2:00 p.m.
 - A. Approval of Agenda
 - B. Approval of Minutes February 28, 2013 (backup)
- 2. INTRODUCTIONS
- 3. PUBLIC COMMENT
- 4. REPORTS
 - A. Finance Department Reports; Ms. Alicia Holland, Beaufort County Finance (backup)
 - B. Solid Waste & Recycling Division Monthly Reports, February 2013 (backup)
 - C. Litter Officers' Report
 - D. Recycling Coordinators' Report
- 5. UNFINISHED BUSINESS
 - A. Transfer Station Fatal Flaw Analysis-Site Analysis (In Progress)
 - B. Solid Waste Management Plan
 - C. Election of Board Chairman
 - D. RFP on Yard Waste and C&D Disposal/Recycling
- NEW BUSINESS
 - A. IFB for Tire Recycling
 - B. Propane Tanks
- 7. PUBLIC COMMENT
- 8. ADJOURNMENT
 - A. Next Meeting, April 25, 2013, BIV 2, Beaufort Industrial Village







Beaufort County Solid Waste and Recycling Board Meeting Thursday, February 28, 2:00 pm BIV – 2 Conference Room

Attendees:

David R. Uehling, VChair, District 6, Representative George Potts, District 9 Representative Ben Wheatley, District 7 Representative James Ayers, District 4 Representative (Ex-Officio) Brad Woods, MCRD Liaison Eddie Bellamy, Public Works Director James Minor, Solid Waste Manager Beth Lewis, Information Coord/Analyst Carol Murphy, Recycling Coordinator

Absentees:

LaShonda Scott, District 5 Representative
Isaiah Smalls, District 1 Representative (Ex-Officio)
Van Willis, District 2 Representative (Ex-Officio)
Gary Dukes, MCAS Liaison
Alicia Holland, Beaufort County Finance Dept.
Rob McFee, Director of E&I
John Miller, Supt. Solid Waste & Recycling
Vacant: District 8 Representative
Guests Attending:
Tom Soder, SP Paper

- Call to Order: Acting Chairman Uehling, called the meeting to order at 2:00 pm
- **Agenda**: The agenda was approved as written.
- **Minutes:** The minutes of January 24, 2013, were approved as written.
- **Introductions:** All present were introduced.
- **Public Comment:** There was no public comment.

Monthly Reports

• Finance Report:

 Ms. Alicia Holland, Finance Department, was attending the council retreat and unavailable for this meeting. Mr. Minor reported on the monthly snapshot asking that any questions should be emailed to him.

• SW&R Monthly Reports:

- o Mr. Minor reviewed the January 2013 reports noting that we are at 62% of the budget year and 59% expended. Mr. Minor noted that there was an unprecedented jump in traffic (+5000) and tonnage in unincorporated Bluffton, almost 250 tons. This anomaly cannot be explained at this time but if it continues will cause the budget to be over spent.
- o Total January 2013 disposal costs were \$205,748 vs. \$178,987 in 2011. Mr. Minor noted that this is a reflection of increased tonnage. Total hauling costs were \$70,559 vs. \$46,642 in 2011. Hauling and disposal were at 59%.
- o Traffic flow was 136,690 patrons for all centers. Counters are repaired and working accurately. The traffic at the Simmonsville Road center reached an all time high of over 38,,085. Mr. Minor noted that we had no explanation for the increase and that we would have to watch the trend. There is some question regarding the use of Beaufort County centers by Jasper County Sun City residents and confusion on curbside

charges by haulers.

- The Hilton Head curbside program is working despite difficulties with management of back door service. 162 tons were collected on the new route while the convenience center held steady at 102 tons.
- O Total recycling tonnage for January was 756.54 with 70.00 tons of newspaper. Recycling services cost 25,416 during January because proceeds for the month included \$12, 216 in credits from Waste Management. Additionally \$102,120 in revenue from scrap newspaper, oil, etc. was received for the year.

o Litter Officers' Reports

- Mrs. Murphy informed the Board that the litter officers were at the SC Litter Control Annual Conference and would be participating in ZERO Tolerance again this April.
- The actual costs of the Illegal dumping on Sheldon Road discussed in January included: 16 Tons of material, 1 abandoned mobile home, cost to landowner/victim: \$1,000, Staff involved: Code Officers, Litter Officers, SWR Office and the contractor.

o Coordinators' Report

- Mrs. Murphy reminded the viewing public that the Hazardous Waste and Medication Collection in Bluffton would be held March 2, 2013.
- The Clean Marine project is finishing up with Marines from Squadron 273 at the Marine Corps Air Station using Hunting Island beach cleanup for training. The Marines broke apart tons of old cement foundation uncovered by beach erosion near the light house. Disposal funding is provided by the Boat US Foundation Grant and the Beaufort Conservation District.
- Mrs. Murphy commented on the USMC's sustainability efforts for recycling, solar energy, leed certified structures, Mr. Woods, representative from MCRD Parris Island, explained other efforts at the Depot.

Unfinished Business

• Transfer Station

Transfer Station Fatal Flaw Analysis – Ongoing

SW Management Plan

- o Mr. Minor reviewed the recommended changes by SC DHEC to the draft of our SWM Plan. Mr. Potts moved that the board approve the updates as presented by staff, Mr. Wheatley seconded and the Board approved the changes. The finished plan would be forwarded to Public Facilities for approval and then adoption by County Council
- o Mr. Bellamy suggested that elections to replace a chairman would be delayed until Mr. Dietz's slot for District 8 could be filled. Mr. Potts motioned and Mr. Wheatley seconded that they wait to vote. Vice Chairman Uehling agreed to act as chair until elections can be held.

New Business

- RFP on Yard Waste and Construction and Demolition Material
 - The county has managed disposal of these materials through day to day agreements. Purchasing asked that it be bid out as an RFP and the recommendations are gong

forward to the Public Facilities Committee.

o Public Comment:

• Tom Soder, owner and CEO of Erik Thompson, LLC, formerly SP Paper, explained the details of the change and that current contracts remained in effect. He assured the Board that the new company would provide the same quality of services.

o **The Meeting ended** at 3:05 pm.

• The next regular board meeting will be held March 28, 2013, 2:00 pm in BIV 2 Conference Room.

Cc: Mr. Gary T. Kubic, County Administrator
 Miss Suzanne Rainey, Clerk to Council
 J. Robert McFee, PE, Division Director, Engineering and Infrastructure
 Eddie Bellamy, PW Director

PRELIMINARY AND UNAUDITED BEAUFORT COUNTY, SOUTH CAROLINA SCHEDULE OF REVENUES AND EXPENDITURES - BUDGET (GAAP BASIS) AND ACTUAL SOLID WASTE AND RECYCLING For the Period Ending February 28, 2013

| Revenues Sale of Recyclables Waste Disposal Fees Total Revenues Expenditures Solid Waste / Recycling Administration Personnel Purchased Services Supplies Capital | 8 235,000 65,000 300,000 649,775 3,589,532 99,056 - 4,338,363 | Actual \$ 105,343 | Variance Percent of Budget \$ (129,657) 45% (61,100) 6% (190,757) 36% 242,354 63% 1,241,168 65% 40,633 59% (26,228) 100% 1,497,927 65% |
|---|--|--------------------|--|
| Solid Waste / Recycling Hilton Head | 89,994 | 59,255 | 30,739 66% |
| Personnel | 6,700 | 6,874 | (174) 103% |
| Purchased Services | 3,900 | 2,360 | 1,540 61% |
| Supplies | 100,594 | 68,489 | 32,105 68% |
| Solid Waste / Recycling Bluffton Personnel Purchased Services Supplies | 154,231 | 90,559 | 63,672 59% |
| | 6,100 | 8,026 | (1,926) 132% |
| | 5,400 | 2,826 | 2,574 52% |
| | 165,731 | 101,411 | 64,320 61% |
| Solid Waste / Recycling Unincorporated Port Royal | 135,518 | 80,692 | 54,826 60% |
| Personnel | 8,200 | 6,199 | 2,001 76% |
| Purchased Services | 4,800 | 2,173 | 2,627 45% |
| Supplies | 148,518 | 89,064 | 59,454 60% |
| Solid Waste / Recycling Daufuskie | 4,300 | | 4,300 0% |
| Purchased Services | 2,900 | | 2,900 0% |
| Supplies | 7,200 | | 7,200 0% |
| Solid Waste / Recycling St. Helena | 164,078 | 101,164 | 62,914 62% |
| Personnel | 11,000 | 7,486 | 3,514 68% |
| Purchased Services | 8,000 | 2,851 | 5,149 36% |
| Supplies | 183,078 | 111,501 | 71,577 61% |
| Solid Waste / Recycling Sheldon | 91,388 | 68,687 | 22,701 75% |
| Personnel | 10,500 | 5,467 | 5,033 52% |
| Purchased Services | 5,700 | 1,624 | 4,076 28% |
| Supplies | 107,588 | 75,778 | 31,810 70% |
| Total Expenditures | 5,051,072 | 3,286,679 | <u>1,764,393</u> <u>65%</u> |
| Net Expenditures | \$ (4,751,072) | \$ (3,177,436) | <u>\$ (1,573,636)</u> <u>67%</u> |

BEAUFORT COUNTY, SOUTH CAROLINA COMBINING BALANCE SHEET

NONMAJOR SPECIAL REVENUE FUNDS - SOLID WASTE AND RECYCLING February 28, 2013

| | | | : | Solid | | | | | , | Waste | |
|---------------------------------------|----|----------|----|----------|----|-------|----|----------|-----|----------|--------------|
| | | Oil | V | Vaste/ | | | | Tire | Mai | nagement | |
| | Co | llection | Re | ecycling | E | nergy | Re | ecycling | R | ecycling | |
| | | Grant | | Grant | | Grant | | Grant | | Grant | Total |
| <u>ASSETS</u> | | | | | | | | | | | |
| Equity in Pooled Cash and Investments | \$ | 4,477 | \$ | 5,694 | \$ | | \$ | 23,779 | \$ | 42,226 | \$ 76,176 |
| Total Assets | | 4,477 | | 5,694 | | | | 23,779 | | 42,226 | 76,176 |
| LIABILITIES AND FUND EQUITY | | | | | | | | | | | |
| Liabilities | | | | | | | | | | | |
| Accounts Payable | \$ | 2,760 | \$ | | \$ | | \$ | 2,359 | \$ | | \$ 5,119 |
| Total Liabilities | | 2,760 | | | - | | | 2,359 | | | 5,119 |
| FUND BALANCE | | | | | | | | | | | |
| Reserved for Encumbrances | | - | | 3,300 | | - | | 5,196 | | - | 8,496 |
| Reserved for Special Revenue Funds | | 1,717 | | 2,394 | | | | 16,224 | | 42,226 | 62,561 |
| | | 1,717 | | 5,694 | | - | | 21,420 | | 42,226 | 71,057 |
| Total Liabilities and Fund Balance | \$ | 4,477 | \$ | 5,694 | \$ | | \$ | 23,779 | \$ | 42,226 | \$ 76,176 |

BEAUFORT COUNTY, SOUTH CAROLINA

COMBINING STATEMENT OF REVENUES, EXPENDITURES AND CHANGES IN FUND BALANCES NONMAJOR SPECIAL REVENUE FUNDS - SOLID WASTE AND RECYCLING For the Period Ending February 28, 2013

Oil Collection Grant Variance Positive Budget Actual (Negative) Revenues Intergovernmental 158 10,000 (9,842)**Total Revenues** 10,000 158 (9,842)Expenditures **Purchased Services** 2,000 1,883 117 Capital 8,000 8,000 **Total Expenditures** 10,000 2,948 7,052 Net Change in Fund Balance (2,790)(2,790)Fund Balance at Beginning of Year 4,507 4,507 Fund Balance at End of Year 4,507 1,717 (2,790)

BEAUFORT COUNTY, SOUTH CAROLINA

COMBINING STATEMENT OF REVENUES, EXPENDITURES AND CHANGES IN FUND BALANCES NONMAJOR SPECIAL REVENUE FUNDS - SOLID WASTE AND RECYCLING For the Period Ending February 28, 2013

| | Solid Waste/ Recycling Grant | | | | | |
|-----------------------------------|------------------------------|--------|----|--------|-----|----------|
| | | | | | Va | ariance |
| | | | | | Р | ositive |
| | Е | Budget | | Actual | (Ne | egative) |
| Revenues | | | | | | |
| Intergovernmental | \$ | 14,000 | \$ | 11,967 | \$ | (2,033) |
| Total Revenues | | 14,000 | | 11,967 | | (2,033) |
| Expenditures | | | | | | |
| Supplies | | 14,000 | | 12,000 | | 2,000 |
| Total Expenditures | | 14,000 | | 12,000 | | 2,000 |
| Net Change in Fund Balance | | - | | (33) | | (33) |
| Fund Balance at Beginning of Year | _ | 5,727 | | 5,727 | | |
| Fund Balance at End of Year | \$ | 5,727 | \$ | 5,694 | \$ | (33) |

BEAUFORT COUNTY, SOUTH CAROLINA

COMBINING STATEMENT OF REVENUES, EXPENDITURES AND CHANGES IN FUND BALANCES NONMAJOR SPECIAL REVENUE FUNDS - SOLID WASTE AND RECYCLING For the Period Ending February 28, 2013

| | Energy Grant | | | | |
|--|--------------|-------------|------------------------------------|--|--|
| | Budget | Actual | Variance Positive (Negative) | | |
| Revenues | | | | | |
| Intergovernmental | \$ 13,023 | \$ 11,886 | \$ (1,137) | | |
| Total Revenues | 13,023 | 11,886 | (1,137) | | |
| Expenditures | | | | | |
| Personnel | 10,386 | 9,693 | 693 | | |
| Supplies | 2,637 | 2,637 | | | |
| Total Expenditures | 13,023 | 12,330 | 693 | | |
| Excess of Revenues Over (Under) Expenditures | - | (444) | (444) | | |
| Other Financing Sources (Uses) Transfers In | _ | 444 | 444 | | |
| Total Other Financing Sources (Uses) | | 444 | 444 | | |
| Net Change in Fund Balance | - | - | - | | |
| Fund Balance at Beginning of Year | <u> </u> | <u> </u> | <u> </u> | | |
| Fund Balance at End of Year | <u>\$</u> | <u>\$ -</u> | \$ - | | |

BEAUFORT COUNTY, SOUTH CAROLINA

COMBINING STATEMENT OF REVENUES, EXPENDITURES AND CHANGES IN FUND BALANCES NONMAJOR SPECIAL REVENUE FUNDS - SOLID WASTE AND RECYCLING For the Period Ending February 28, 2013

Tire Recycling Grant Variance Positive Budget Actual (Negative) Revenues Intergovernmental 26,553 (26,947)53,500 Total Revenues 53,500 26,553 (26,947)Expenditures **Purchased Services** 28,854 53,500 24,646 Total Expenditures 53,500 24,646 28,854 Net Change in Fund Balance 1,907 1,907 Fund Balance at Beginning of Year 19,513 19,513 Fund Balance at End of Year 19,513 21,420 1,907

BEAUFORT COUNTY, SOUTH CAROLINA

COMBINING STATEMENT OF REVENUES, EXPENDITURES AND CHANGES IN FUND BALANCES NONMAJOR SPECIAL REVENUE FUNDS - SOLID WASTE AND RECYCLING For the Period Ending February 28, 2013

| | Waste Management Recycling Grant | | | | | |
|-----------------------------------|----------------------------------|--------|------|--------|-----|----------------------------|
| | Budg | jet | Actu | al | Pos | iance sitive gative) |
| Revenues Miscellaneous | \$ | 12,000 | \$ 1 | 2,000 | \$ | |
| Total Revenues | | 12,000 | - | 2,000 | Ψ | |
| Expenditures | | | | | | |
| Purchased Services | | 12,000 | | | | 12,000 |
| Total Expenditures | | 12,000 | | | | 12,000 |
| Net Change in Fund Balance | | - | 1 | 2,000 | | 12,000 |
| Fund Balance at Beginning of Year | 3 | 30,226 | 3 | 30,226 | | |
| Fund Balance at End of Year | \$ 3 | 30,226 | \$ 4 | 2,226 | \$ | 12,000 |

BEAUFORT COUNTY, SOUTH CAROLINA

COMBINING STATEMENT OF REVENUES, EXPENDITURES AND CHANGES IN FUND BALANCES NONMAJOR SPECIAL REVENUE FUNDS - SOLID WASTE AND RECYCLING For the Period Ending February 28, 2013

Total

| | Total | | | | |
|--|---------------|-----------|-------------|--|--|
| | | | Variance | | |
| | | | Positive | | |
| | Budget | Actual | (Negative) | | |
| Revenues | | | | | |
| Intergovernmental | \$ 90,523 | \$ 50,564 | \$ (39,959) | | |
| Miscellaneous | 12,000 | 12,000 | | | |
| Total Revenues | 102,523 | 62,564 | (39,959) | | |
| Expenditures | | | | | |
| Personnel | 10,386 | 9,693 | 693 | | |
| Purchased Services | 67,500 | 26,529 | 40,971 | | |
| Supplies | 16,637 | 15,702 | 935 | | |
| Capital | 8,000 | | 8,000 | | |
| Total Expenditures | 102,523 | 51,924 | 50,599 | | |
| Excess of Revenues Over (Under) Expenditures | - | 10,640 | 10,640 | | |
| Other Financing Sources (Uses) | | | | | |
| Transfers In | | 444 | 444 | | |
| Total Other Financing Sources (Uses) | _ | 444 | 444 | | |
| Net Change in Fund Balance | - | 11,084 | 11,084 | | |
| Fund Balance at Beginning of Year | 59,973 | 59,973 | | | |
| Fund Balance at End of Year | \$ 59,973 | \$ 71,057 | \$ 11,084 | | |

Solid Waste and Recycling Division Monthly Update March Fiscal Year 2013 Distributed to the Solid Waste and Recycling Board of Beaufort County

| Solid Waste Overall County Convenience Center Tonnage | | | | | |
|---|---------------|---------------|------------|--|--|
| | February FY12 | February FY13 | | | |
| Household & Bulky | 1,635.92 | 1,556.49 | | | |
| Yard Waste | 299.28 | 277.47 | | | |
| Construction & Demolition (C&D) | 195.12 | 202.90 | | | |
| TOTAL Convenience Center Tonnage | 2,130.32 | 2,036.86 | | | |
| % of All Residential Disposal from CC | 47.53% | 47.33% | | | |
| | | | <u>-</u> ' | | |

| Solid Waste Overall County Residential Route Tonnage | | | |
|--|---------------|---------------|--|
| | February FY12 | February FY13 | |
| Household & Bulky | 2,056.70 | 2,021.41 | |
| Yard Waste | 260.66 | 241.66 | |
| Construction & Demolition (C&D) | 34.03 | 3.66 | |
| TOTAL Residential Route Tonnage | 2,351.39 | 2,266.73 | |
| % of All Residential Disposal from Residential Route | 52.47% | 52.67% | |

| Overall Solid Waste Activity by Solid Waste District | | | | | |
|--|-------------|------------|----------|---------------------------|--|
| Solid Waste District | MSW & Bulky | Yard Waste | C&D | Total District Tonnage | |
| District 1 City of Beaufort | 228.13 | 123.72 | 0.00 | 351.85 | |
| District 2 Town of Port Royal | 109.11 | 100.02 | 0.17 | 209.30 | |
| District 3 Town of Hilton Head | 828.45 | 63.26 | 0.00 | 891.71 | |
| District 4 Town of Bluffton | 411.69 | 93.72 | 122.54 | 627.95 | |
| District 5 Sheldon Township | 130.16 | 0.20 | 0.00 | 130.36 | |
| District 6 Unincorporated Port Royal Island | 443.72 | 44.30 | 15.61 | 503.63 | |
| District 7 Unincorporated Lady's Island | 155.49 | 7.68 | 2.98 | 166.15 | |
| District 8 St. Helena & Islands East | 314.62 | 68.31 | 65.09 | 448.02 | |
| District 9 Unincorporated Bluffton Township | 946.52 | 17.92 | 0.17 | 964.61 | |
| Daufuskie | 10.01 | 0.00 | 0.00 | 10.01 | |
| MONTHLY OVERALL COUNTY TONNAGE | 3,577.90 | 519.13 | 206.56 | 4,303.59 | |
| YTD OVERALL COUNTY TONNAGE | 32,777.96 | 4,948.42 | 1,695.36 | 39,421.74 | |

Solid Waste and Recycling Division Monthly Update March Fiscal Year 2013 Distributed to the Solid Waste and Recycling Board of Beaufort County

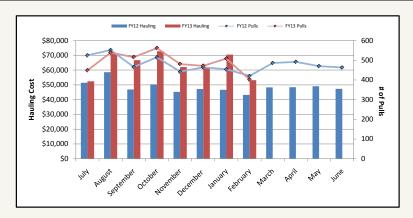
Solid Waste Hauling Costs

| Month | FY12 Hauling | FY13 Hauling |
|-----------|-------------------|-------------------|
| July | \$51 , 417 | \$52,483 |
| August | \$58,591 | \$71,536 |
| September | \$46,871 | \$66,764 |
| October | \$50,401 | \$72,857 |
| November | \$45,298 | \$62,075 |
| December | \$47,224 | \$61 , 904 |
| January | \$46 , 642 | \$70,559 |
| February | \$43,161 | \$53,195 |
| March | \$48,338 | |
| April | \$48,412 | |
| May | \$49,080 | |
| June | \$47,377 | |
| TOTAL | \$582,812 | \$511,373 |

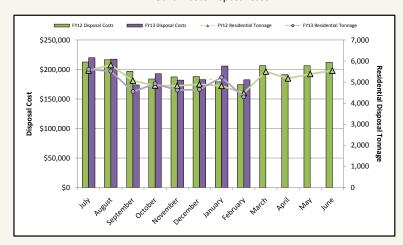
Solid Waste Disposal Costs

| Month | FY12 Disposal Costs | FY13 Disposal Costs |
|-----------|---------------------------|------------------------|
| July | \$212,706 | \$219,938 |
| August | \$216,478 | \$217,433 |
| September | \$196,899 | \$173,944 |
| October | \$183,798 | \$192,895 |
| November | \$187,501 | \$181,958 |
| December | \$187,910 | \$182,768 |
| January | \$178,987 | \$205,748 |
| February | \$174,381 | \$182,627 |
| March | \$206,736 | |
| April | \$191,270 | |
| May | \$206,287 | |
| June | \$212,214 | |
| TOTAL | \$2,355,167 | \$1,557,312 |

Solid Waste Hauling Costs



Solid Waste Disposal Cost



Number of Pulls

| Month | FY12 Pulls | FY13 Pulls |
|-----------|------------|------------|
| July | 525 | 449 |
| August | 552 | 539 |
| September | 466 | 516 |
| October | 515 | 562 |
| November | 442 | 481 |
| December | 464 | 472 |
| January | 454 | 509 |
| February | 420 | 402 |
| March | 486 | |
| April | 492 | |
| May | 470 | |
| June | 463 | |
| TOTAL | 5,749 | 3,930 |

Total County Residential Tonnage Disposal

| | FY12 | FY13 | |
|-----------|-------------|-------------|--|
| Month | Residential | Residential | |
| | Tonnage | Tonnage | |
| July | 5,554 | 5,610 | |
| August | 5,814 | 5,529 | |
| September | 5,071 | 4,549 | |
| October | 4,841 | 4,926 | |
| November | 4,830 | 4,625 | |
| December | 4,900 | 4,651 | |
| January | 4,822 | 5,228 | |
| February | 4,482 | 4,304 | |
| March | 5,503 | | |
| April | 5,180 | | |
| May | 5,390 | | |
| June | 5,545 | | |
| TOTAL | 61,933 | 39,422 | |

Solid Waste Hauling and Disposal Budgets Status

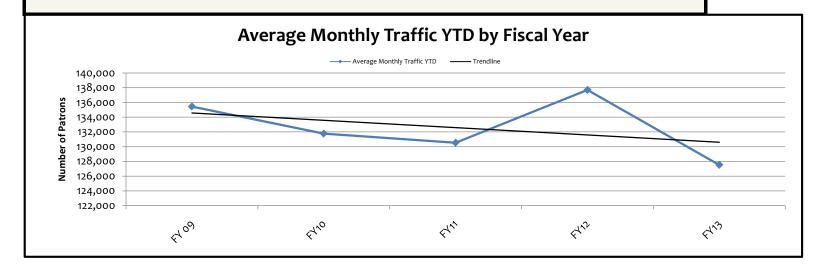
| | FY12 Through February | FY13 Through February | FY12 % Expended | FY13 % Expended |
|----------------|-----------------------------|-----------------------------|--------------------|--------------------|
| Hauling Costs | \$389,605 | \$511,373 | 43% | 68% |
| Disposal Costs | \$1,538,659 | \$1,557,312 | 63% | 69% |

Solid Waste and Recycling Division Monthly Update March Fiscal Year 2013 Distributed to the Solid Waste and Recycling Board of Beaufort County

Monthly Convenience Center Total Traffic Information

| | February FY 12 | February FY 13 |
|---|----------------|----------------|
| Hilton Head | 25,736 | 22,921 |
| Bluffton | 20,885 | 31,176 |
| Lobeco | 6,958 | 6,199 |
| Sheldon | 1,331 | 1,806 |
| Big Estate | 1,048 | 1,038 |
| Shanklin | 11,652 | 9,518 |
| Gate | 13,319 | 11,796 |
| St. Helena | 24,399 | 19,052 |
| Coffin Point | 1,198 | 1,092 |
| Cuffy | 747 | 683 |
| Pritchardville | 10,127 | 11,735 |
| Total Traffic for ALL Convenience Centers | 117,400 | 117,016 |

Note: Attendant's Numbers for Shanklin and St. Helena Convenience Centers



Solid Waste and Recycling Division Monthly Update March Fiscal Year 2013

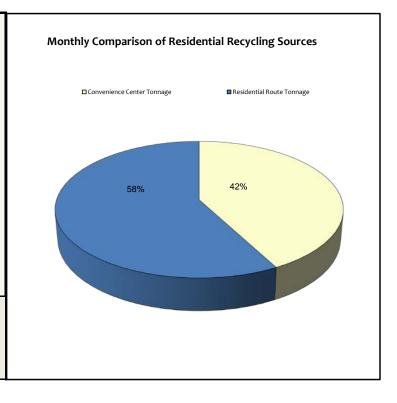
Distributed to the Solid Waste and Recycling Board of Beaufort County

Recycling Activity by Solid Waste District

| Solid Waste District | Convenience Center Tonnage | Residential Route Tonnage | Overall County Tonnage by District | Commercial Tonnage |
|---|-------------------------------|------------------------------|---------------------------------------|-----------------------|
| District 1 City of Beaufort | | 73.16 | 73.16 | 0.00 |
| District 2 Town of Port Royal | | 0.00 | 0.00 | 0.00 |
| District 3 Town of Hilton Head | 86.87 | 130.41 | 217.28 | 13.20 |
| District 4 Town of Bluffton | 75.02 | 78.86 | 153.88 | 0.00 |
| District 5 Sheldon Township | 0.00 | 0.00 | 0.00 | 0.00 |
| District 6 Unincorporated Port Royal Island | 23.71 | 0.00 | 23.71 | 0.00 |
| Solid Waste District 7 Unincorporated Lady's Island | 0.00 | 0.00 | 0.00 | 0.00 |
| Solid Waste District 8 St. Helena & Islands East | 55.11 | 0.00 | 55.11 | 0.00 |
| Solid Waste District 9 Unincorporated Bluffton Township | 28.66 | 86.68 | 115.34 | 0.00 |
| Daufuskie | 0.00 | 0.00 | 0.00 | 0.00 |
| OVERALL COUNTY TONNAGE | 269.37 | 369.11 | 638.48 | 13.20 |
| COUNTY TONNAGE PLUS NEWSPAPER | 60.46 | 0.00 | 698.94 | |



| | Convenience Center Tonnage | Residential Route Tonnage | YTD Residential Tonnage |
|-------------------------------------|-------------------------------|------------------------------|----------------------------|
| YTD Residential Tonnage | 2,348.91 | 3,081.15 | 5,430.06 |
| YTD Residential Tonnage + Newspaper | | | 5,973.23 |

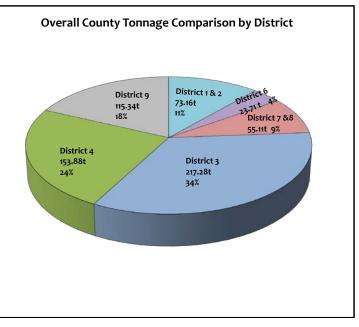


Fiscal Year Overall County Recycling Tonnage & Services Comparison

| Month | FY 12 Recycling Tonnage | FY 13 Recycling Tonnage | FY 12 Recycling Services Cost | FY 13 Recycling Services Cost |
|---|----------------------------|----------------------------|----------------------------------|----------------------------------|
| July | 645.93 | 734.20 | \$27,667 | \$25,162 |
| August | 758.02 | 735.04 | \$26,936 | \$27,569 |
| September | 701.63 | 693.98 | \$20,146 | \$23,251 |
| October | 703.22 | 759.38 | \$24,003 | \$12,225 |
| November | 770.72 | 766.33 | \$29,324 | \$28,830 |
| December | 855.43 | 758.82 | \$32,994 | \$21,182 |
| January | 775.30 | 826.54 | \$20,242 | \$25,416 |
| February | 652.86 | 698.94 | \$29,487 | \$6,343 |
| March | 717.53 | | \$27,416 | |
| April | 783.17 | | \$20,221 | |
| May | 785.20 | · | \$26,505 | |
| June | 742.51 | | \$19,838 | |
| TOTAL | 8,892 | 5,973.23 | \$304,779 | \$169,978 |
| Residential Tonnage + Newspaper Tonnage | NO Commercial Tonnage | | | |

Solid Waste Recycling Budget Status

| | FY12 Through February | FY13 Through February | FY12 % Expended YTD | FY13 % Expended YTD |
|--------------------|-----------------------------|-----------------------------|------------------------|------------------------|
| Recycling Services | \$210,800 | \$169,978 | 60% | 52% |



Solid Waste and Recycling Division Monthly Update Fiscal Year 2013

Distributed to the Solid Waste and Recycling Board of Beaufort County

Fiscal Year 13 Recycling Revenue

Fiscal Year 13 MRF Credit

| Month/Year | Charleston Steel | SP Recycling / Erik Tomsson Enterprises, LLC | Santee Cooper | Interstate Batteries |
|------------------------|---------------------|--|---------------|-------------------------|
| Jul-12 | | \$3,004 | \$1,334 | \$225 |
| Aug-12 | \$32,607 | \$3,871 | \$2,062 | \$105 |
| Sep-12 | | \$2,067 | \$889 | |
| Oct-12 | | \$2 , 567 | \$826 | \$84 |
| Nov-12 | | \$3,431 | \$1,943 | \$84 |
| Dec-12 | | \$3 , 773 | \$679 | \$95 |
| Jan-13 | \$38,886 | \$3,938 | \$1,050 | |
| Feb-13 | | \$3,366 | \$963 | |
| Mar-13 | | | \$1,691 | |
| Apr-13 | | | | |
| May-13 | | | | |
| Jun-13 | | | | |
| Sub Totals | \$71,493 | \$26,015 | \$11,435 | \$593 |
| GRAND TOTAL TO DATE | | | | \$109,536 |

| Month/Year | Waste Management (MRF) *credit towards processing costs |
|------------|---|
| Jul-12 | \$8,363 |
| Aug-12 | \$8,662 |
| Sep-12 | \$11,003 |
| Oct-12 | \$24,779 |
| Nov-12 | \$5,593 |
| Dec-12 | \$16,017 |
| Jan-13 | \$12,216 |
| Feb-13 | \$22,298 |
| Mar-13 | |
| Apr-13 | |
| May-13 | |
| Jun-13 | |
| Total | \$108,932 |
| | |